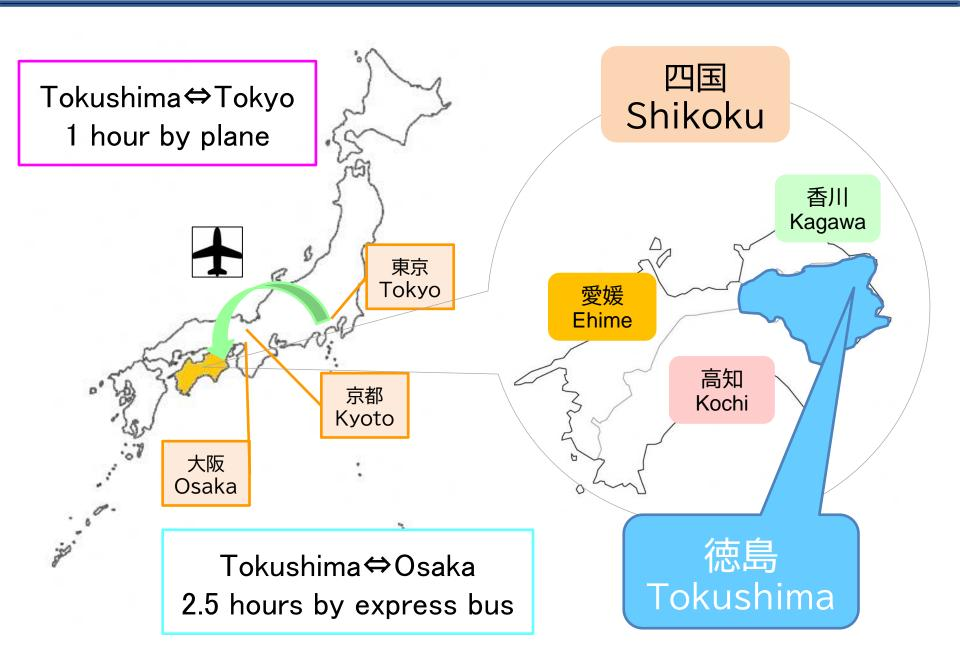
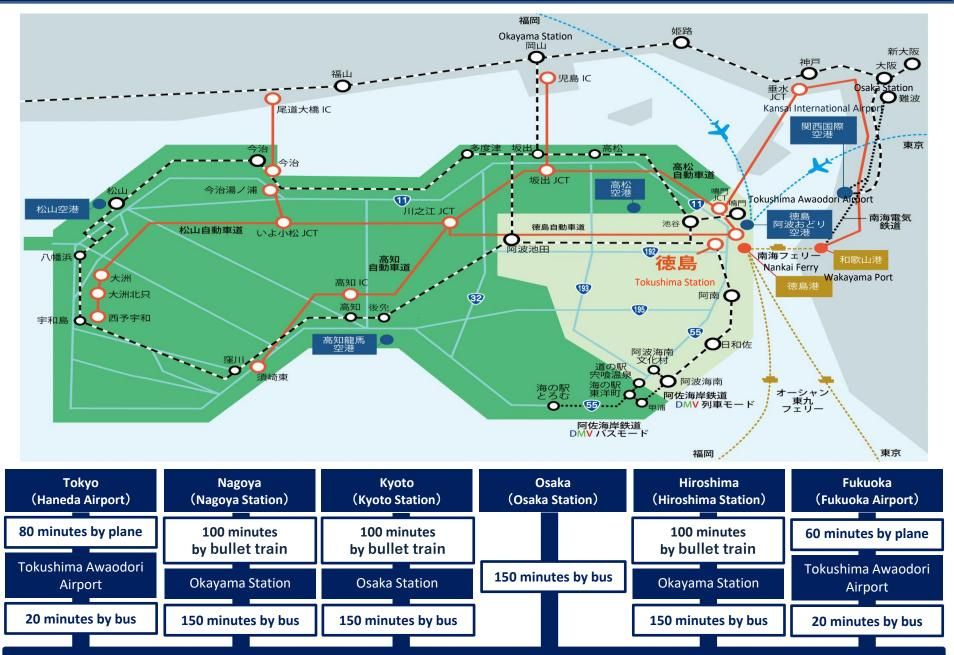


### Where is Tokushima and how to access it?



#### Transportation between Tokushima and surrounding cities



#### **Tokushima Station**

#### Information about Nankai Tokushima Free Pass Check





Unlimited ride ticket that allows you to enjoy the area along the Nankai Electric Railway lines and Tokushima area for five days\* 5天无限次乘坐通票,尽享南海沿线及德岛地区的旅行乐趣\*

可暢遊南海沿線和德島地區5天的自由乘車券\* 난카이 연선 및 도쿠시마 지역을 5일간 한껏 즐길 수 있는 무제한 탑승 티켓 \*



#### OSAKA 見 WAKAYAMA 🏯 TOKUSHIMA 🚎

#### Nankai **Electric Railway** including the Airport Line (excluding the Senboku Line)

**Nankai Ferry** 

**Transportation Bureau** All routes (with some exceptions)

Sales period

On sale all year round from March 9, 2023.

Place to collect the ticket

Kansai Airport Station, Nankai Electric Railway (Ticket Office, Ticket Information)
\* Kansai Airport Station Ticket Information may not be open.

ecutive days during the sales period
able period for bus and ferry is five consecutive days from the day you first use the Nankal Electric Rallway with this ticket. allable period for the Nankal Electric Rallway is any two consecutive days including the day you first use the Available only during the period of five consecutive days as above.



### Nankai Tokushima Free Pass

Information you should know about your Nankai Tokushima Free Pass

- 巴士及渡輪之有效期限為首次使用於南海電鐵之日起的連續5天期間 (含該日)。
- 海雷鐵有效期限內之任章2天期間

- [1] 搭乘南海鐵電時,請將此票券插入自動驗票機。搭乘南海渡輪、德島公車、德島市交通局之交通工具時,請向工作 人員出示本券。
- [2] 本券無法使用之區間,請另行支付運費。
- [3] 每人僅限兌領一張票券。
- [4] 開始使用後·即使發生列車停止運行等情況亦無法退費。
- [5] 搭乘指定座席列車時,需另外支付費用。
- [6] 一次同時購買多張票券時,無法分閱很費。
- [7] 票券尚於使用期限內且未使用,可於購票網站自行申請退費(每張票券皆收取退票手續費)。

#### Available Period

#### Five consecutive days during the sales period

- [1] The available period for bus and ferry is five consecutive days from the day you first use the Nankai Electric Railway with this ticket.
- [2] The available period for the Nankai Electric Railway is any two consecutive days within the available

- [1] If you take the Nankai Electric Railway, please insert this ticket into the automatic ticket gates. If you take the Nankai Ferry, Tokushima Bus or Tokushima City Bus, please show this ticket to the staff.
- [2] If you take transportation on a route unavailable for this ticket, please pay the fare for that route.
- [3] Tickets are limited to one per person.
- [4] Once you start using this ticket, you cannot obtain a refund even in the event of problems such as cancellation of trains.
- If you wish to have a designated seat, you will need to pay an additional fare.
- [6] If you purchase more than one ticket with one payment, some of them are not refundable.
- [7] Except for tickets that are expired or used, you can proceed with a refund of your ticket yourself on the website where you purchased it. (A refund fee will be charged for each ticket.)

In addition to individual online ticket purchases, travel agencies can sign a contract with Linktivity. Please contact Linktivity company manager Ms. Zeng directly.

TO: joyce.tseng@linktivity.co.jp

CC: sales@linktivity.co.jp



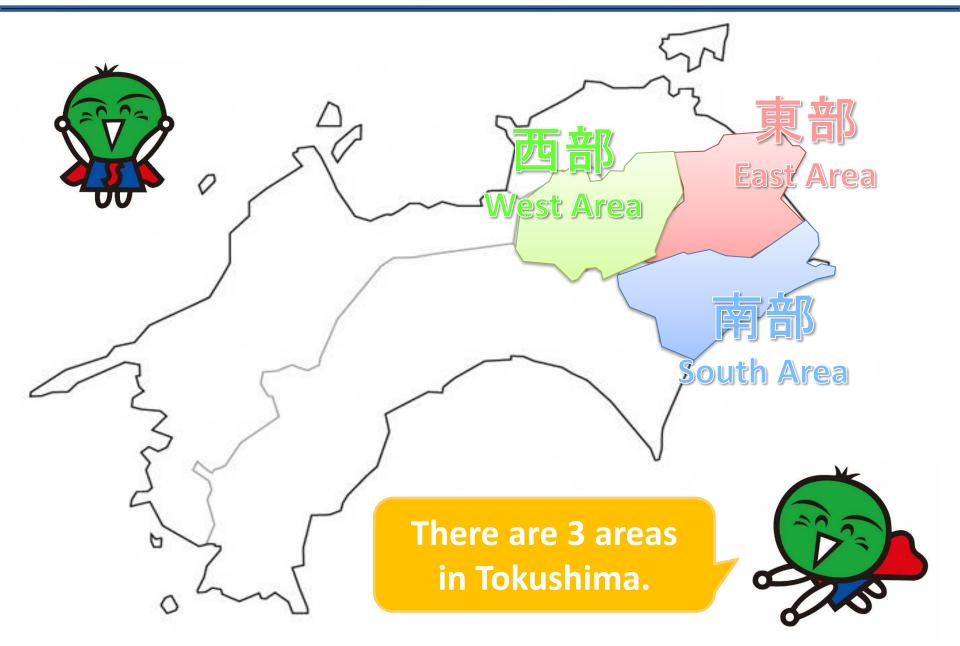




お遍路 Ohenro-Shikoku Pilgrimage



### Recommendation of spots by area in Tokushima











East Area





## Recommended Spot of Tokushima

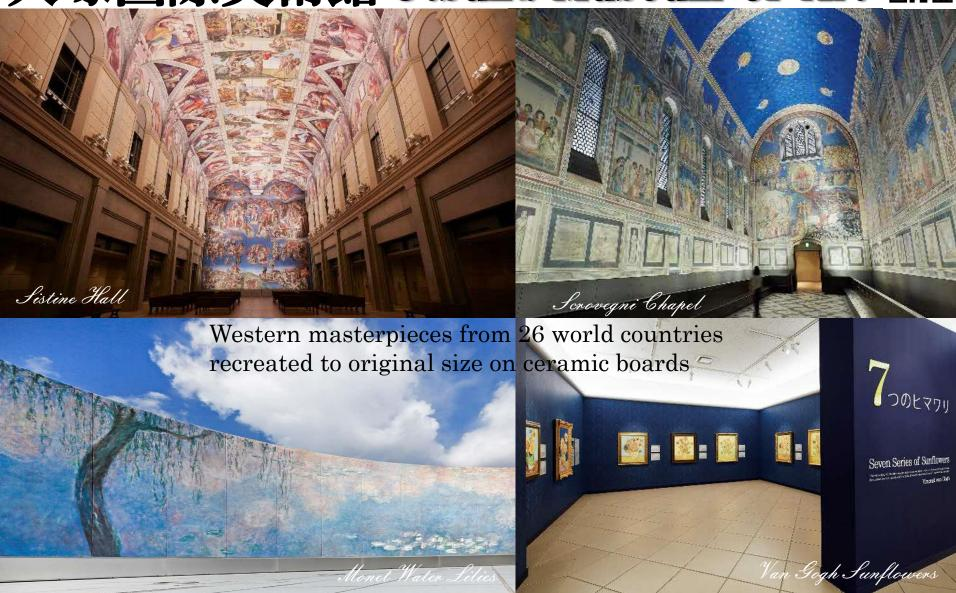
East Area



### Recommended Spot of Tokushima

# 大塚国際美術館 Otsuka Museum of Art 議





# Recommended Spot of Tokushima New! East Area



Days: Sat, Sun and Public Holidays (2 performances a day) 1st: 11:00am~12:00pm, 2nd: 1:30pm~2:30pm

Cost: Adults 2,000 yen, junior high school students and younger

1,100 yen. \*Free for children under 3 years old.

- \*20% discount for groups of 20 or more.
- \*Special performances from 4pm, 88,000 yen and up (please inquire before)

Capacity: 180 people

◆Fishing (at tonaru SETO ,Fusa Port, Uchino Sea) Fishing with an instructor on floating rafts

Days: Sat, Sun and Public Holidays 8am to 12:30pm,1pm to 5pm (2 sessions a day)

Cost: Adults 9,900 yen, junior high school students and younger 6,600 yen. \*Free for preschool children.

Capacity: 12 people per session





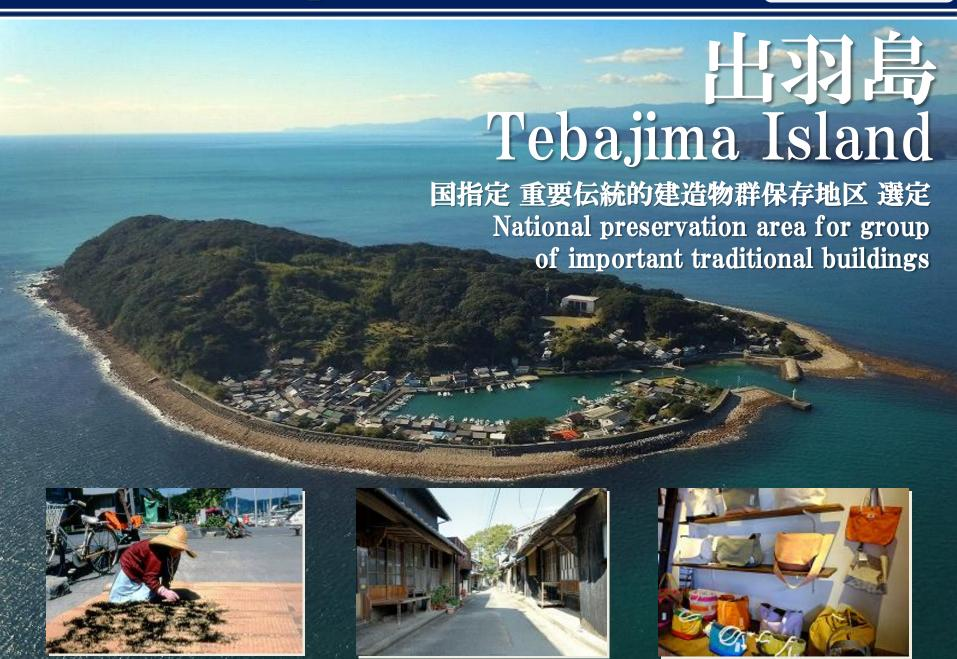
























West Area



West Area







### Tokushima Special Experience ~Fruit Picking~



Tokushima has a mild climate with many sunny days and an abundance of various fruits.

The fruits are large and sweet, and fresh fruit can be harvested all year round.

### Educational Trips - Learn about SDGs

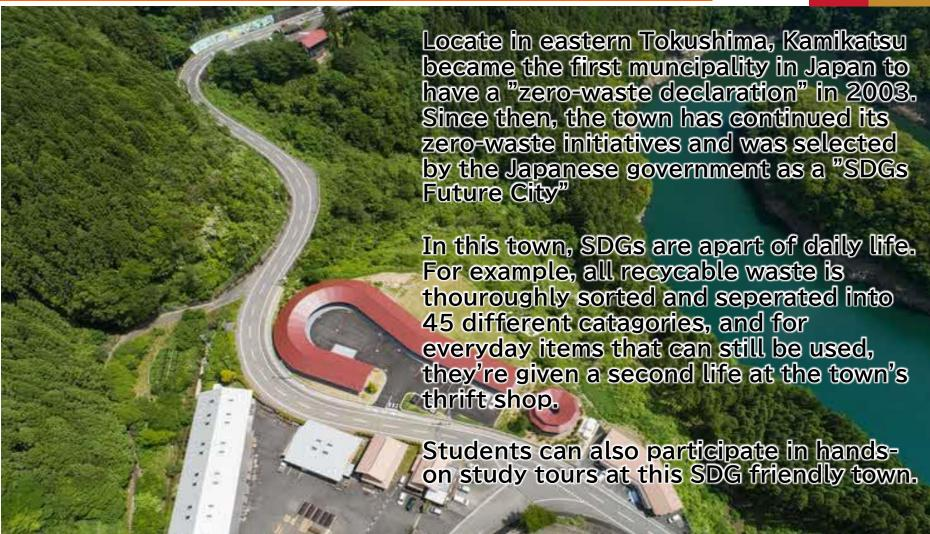


Vistors can learn how to reduce waste at the Zero-Waste Town of Kamikatsu

Photo: Zero Waste Center Kamikatsu







### Educational Trips - Learn about SDGs

East Area

#### Kamikatsu Zero Waste Center

#### [A town where SGDs live and breathe]

Serving as the only waste collection in Kamikatsu town, townfolk bring their rubbish to this center to be sorted and recycled. Currently, the recycle rate is over 80% and the center has been shown on news programs throughout Japan and overseas. The facility aims to be a place where people can learn to make SDGs apart of their lives and learn what it means to live sustainably.



Waste Station





Kuru Kuru Thrift Shop

HOTEL WHY

#### Facility Hours 9:00 AM~ 5:00 PM

For non-residents of Kamikatsu, please first come to the reception area for tours and check-ins.

The Kuru Kuru Thrift Shop is located in the reception area. Tours of waste disposal stations are available from 2 PM on

Mon~Fri and from 3:30 PM on weekends. Please apply at Study WHY for facility tours.

The Kuru Kuru Thrift Shop is also located inside the reception space

Waste Station Hours Mon~Fri 7:30 AM ~2:00 PM Weekends 7:30 AM~ 3:30 PM

An immediate waste processing facility where residents bring their rubbish to be sorted into 13 types and 45 different catergories.

#### Kuru Kuru Thrift Shop 9:00 AM~5:00 PM

A shop where you can donate and take home reusable items for free. (Donations not available for non-residents of of Kamikatsu Town)



#### [Learn through the wisdom and actions of Kamikatsu's residents]

Kamikatsu is also known for its leaf business company that sells locally grown leaves and vegetables, which are used as decoration in high-end cuisine. With a small population, many of which are elderly women, and a mountainous terrian that is unfriendly for large-scale agriculture, the town's people have created a sustainable business that can thrive with the town's unique situation.



Zero Waste Center Kamikatsu YouTube Channel https://www.youtube.com/@user-cu4vf3kx5m

Availability: All-year round

Duration: Approx. 45 Minutes

Number of Guest: 50 Guests (50 or more

can be done on request)

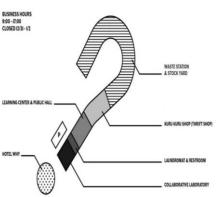
**Price:** Please contact the facility **Address:** Shimohiura 7-2 Fukuhara,

Kamikatsu, Katsuura District, Tokushima

**Contact:** East Tokushima Tourism Authority

TEL: +81-88-678-2811

Mail: inbound@east-tokushima.jp



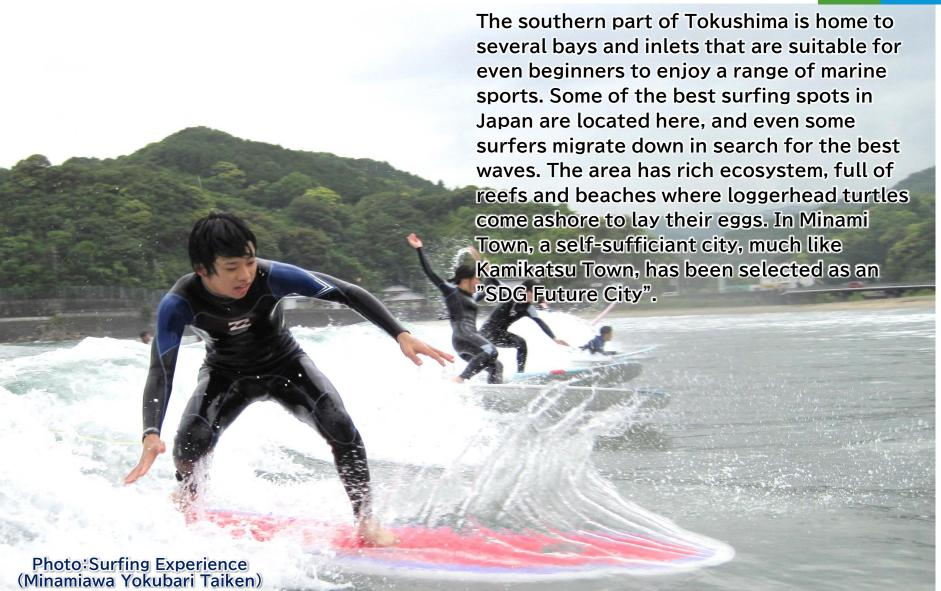
[East Area]
East Tokushima Tourism Authority

### Educational Trips - Learn about SDGs

#### [South Area] Experience Special Marine Sports







### Educational Trips - Learn about SDGs

South Area

### Yokubari Taiken - Southern Seas Experience [Learn and play in the sea]

In addition to surfing and kayaking, that take advantage of Tokushima's prestine oceans, this program allows vistors to explore local fishing, foresting and agricultural industries. Under the guidance of experience instructors, participants can experience a variety of marine sports and gain an understanding of the sea and what a sustainable society looks like.





### [Example]

School Name: Tokyo Public High School Students: 191 (99 Males, 92 Females)

Teachers: 10

Experience		Venue	Gender		Teachers	Total
		Venue	Male	Female	reactions	Total
Morning	Snorkling	Marine Jam(Kaiyo Town)	16	14	1	31
	Sea Kayaking	Marine Jam(Kaiyo Town)	7	12	1	20
	Ise Lobster Cuisine	Maze no Oka Site C (Kaiyo Town)	35	23	2	60
	Katsuo Tataki (Seared Bonito)	Maze no Oka Site B (Kaiyo Town)	25	22	2	49
	Surfing	Ikumi Surfing Beach (Toyo Town)	5	14	1	20
	SUP	Ebisu Beach (Minami Town)	11	7		18
Afternoon	Sea Kayaking	Marine Jam(Kaiyo Town)	16	14		30
	Surfing	Ikumi Surfing Beach (Toyo Town)	7	12		19
	Snorkling	Marine Jam(Kaiyo Town)	13	7	2	22
	Vine Weaving	Maze no Oka Multipurpose Room (Kaiyo Town)	3	12	1	16
	Indigo Dyeing	Maze no Oka Site A (Kaiyo Town)	3	12	1	16
	Harbor Fishing	Furumugi Harbor (Mugi Town)	45	32	2	79
	SUP	Ebisu Beach (Minami Town)	15	15		30









### [Learning from the reality of the oceans]

In recent years the number of loggerhead turtles coming ashore to lay their eggs has been steadily decreasing. Participating on an education trip such as this allows vistors to be exposed to the reality of a deteriorating natural environment. This expreience aims to exposes people to the sea can help more people be exposed to the reality of very real environmental issues we face, and raise awareness of the need to preserve the marine environment.

Availbility: May-Oct. (SUP available all year round)

**Experience Duration: 2.5 hours** 

Reservation: 1 month in advance required

Address: 14 Honson, Nakamura, Mugi, Kaifu District, Tokushima

**Contact:** The Lower Right of Shikoku Tourism Organisation

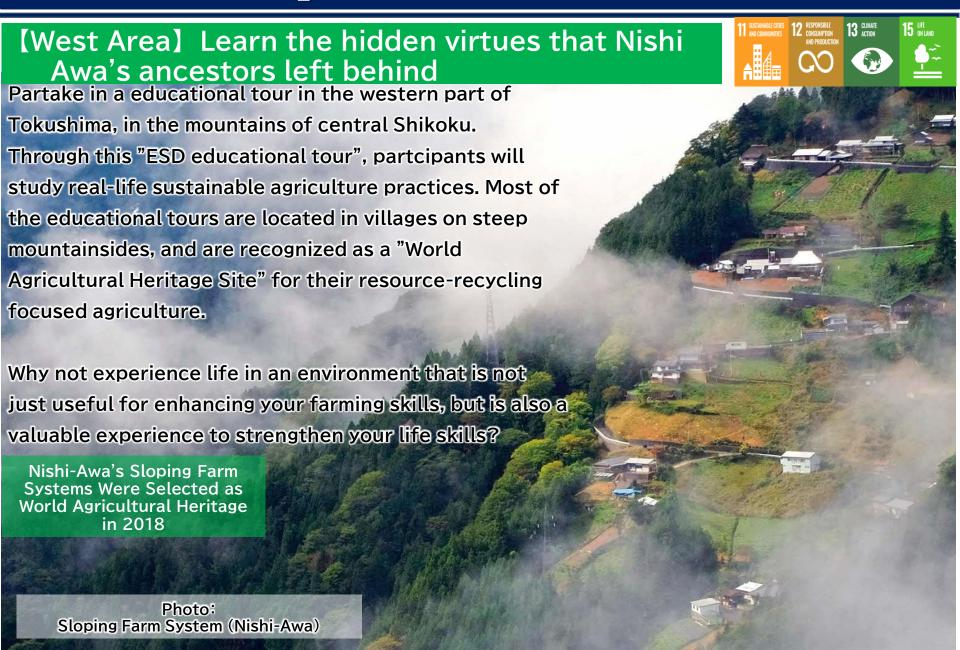
TEL: +81-884-72-2622 **FAX:** +81-884-72-2623

Mail: migishita@shikokunomigishita.jp

[South Area] The Lower Right of Shikoku Tourism Organization

### Educational Trips - Learn about SDGs

West Area



# Educational Trips - Learn about SDGs

### West Area

### Sora no Sato - Yamasato Story



### (Interactions as a valuable experience)

Part of the appeal for foreigners visiting this area is the quality exchanges with the local residents of the village. Although the area is mountainous, has few convience stores, and can be inconvenient to reach, the experience of staying in a private home and experiencing the wisdom of the locals is a truely invaluable experience.

The traditional farms are sustainable thanks to their coexistance with nature and resource-recycling ways and are sure to grant vistors an insight into the values traditional life can have in a modern environment.



### [Enhance your personal skills]

Participants of this educational tour will become more familiar with local issues through exchanges with the local residents, and will also help deepen mutal understandings with people from different walks of life.

This experience of living with harsh nature cannot be be experience in urban areas, and everything that is done in the villages are backed by many years of experience.





Availablity: All-year round

Number of Applicants: 400 people

Address: 995-1 Ikedacho Shima, Miyoshi,

Tokushima

**Contact:** Nishi-Awa Tourism Association

Sora no Sato

TEL: +81-883-76-0713 FAX: +81-883-76-0753

Mail: sora-yamazato@nishi-awa.jp

[West Area]

Nishi-Awa Tourism Association Sora no Sato



# Model Course Route (1) (Kansai Airport In/Out)

Day1	Arrive at Kansai Airport ⇒ go by highway bus or ferry⇒Tokushima Naruto Whirlpools, Awa-odori Kaikan Stay at a hotel in Naruto or Tokushima
Day2	Indigo dyeing ⇒Wakimachi Udatsu Townscape⇒Oboke Gorge Sightseeing Boat•Iya Valley⇒Iya Vine Bridge Onsen Hotel at Oboke and Iya
Day3	Iya Valley⇒Kagawa Kotohiragu Shrine, Nakano UdonSchool Stay at a hotel in Kagawa
Day4	Kagawa⇒Ehime Matsuyama Castle, Imabari Towel Musuem Dogo Onsen, Stay at a hotel in Ehime
Day5	Ehime⇒ Okayama KurashikiBikanHistoricalQuarter Hotel in Okayama
Day6	Okayama ⇒ HimejiCastle⇒Kobe ⇒Osaka Stay at a hotel in Osaka
Day7	Depart from Kansai Airport

# 示範行程② Model Course



# Model Course Route ② Tokyo Haneda Airport~Tokushima Airport In /Kansai Airport Out)

Day1	Kansai Airport Depart∼Arrive at Tokushima Airport ⇒ Naruto Whirlpools, Awa-odori Kaikan, Indigo dyeing Stay at a hotel in Naruto or Tokushima	
Day2	Kamikatsu Zero Waste Centre, Omatsudaigongen(Cat Shrine) ⇒ Tokushima DMV ⇒ Blur Marine Cruise stay at a hotel in Tokushima	
Day3	Wakimachi Udatsu Townscape⇒Oboke Gorge Sightseeing Boat∙ Iya Valley⇒Iya Vine Bridge, YoshinogawaRafting, Iya Valley Forest Adventure Onsen Hotel at Oboke and Iya	
Day4	Tokushima Iya Valley ⇒Awajishima Island sightseeing Stay at a hotel in Awajishima or Kobe	
Day5	Awajishima Island⇒Kobe⇒ Osaka⇒Kyoto∙Nara Stay at a hotel in Kyoto or Osaka	
Day6	ay6 Osaka Sightseeing&Shopping ⇒ Depart from Kansai Airport	



# Model Course Route 3 (Takamatsu Airport In/Out)

Day1	Arrive at Takamatsu Airport (Kagawa) ⇒RitsurinGarden⇒Shodoshima Olive Park, Angel Road Stay at a hotel in Shodoshima
Day2	Shodoshima⇒Okayama KurashikiBikan Historical Quarter⇒Ehime Matsuyama Castle, Imabari Towel Museum Stay at a hotel in Matsuyama
Day3	Matsuyama ⇒ Tokushima Iya ValleyOboke GorgeSightseeingBoat, YoshinogawaRafting, Iya Valley Forest Adventure, Onsen, stay at a hotel at Oboke Iya Valley
Day4	Iya Valley ⇒Kochi Katsurahama, Makino Botanical Garden, Hirome Market Stay at a hotel in Kochi
Day5	Kochi⇒Tokushima DMV⇒ Kamikatsu Zero Waste Centre, Omatsudaigongen(Cat Shrine) ⇒Naruto Whirlpools, Awa-odori Kaikan, Indigo Dyeing stay at a hotel in Naruto or Tokushima
Day6	Tokushima ⇒ Depart from Takamatsu Airport (Kagawa)

# Gourmet Cuisine of Tokushima

### 鳴門鯛 Naruto sea bream



伊勢海老 Ise lobster



鱧 Hamo-conger eel



海賊料理 Pirate Cuisine



# Gourmet Cuisine of Tokushima


### 阿波尾鶏 Awa-odori chicken



阿波地美栄 AWA GIBIER



阿波牛 Awa Beef/Wagyu



阿波地美栄 AWA GIBIER



# Gourmet Cuisine of Tokushima - Noodles

### 徳島ラーメン Tokushima Ramen たらいうどん Tarai Udon



半田そうめん Handa-somen





祖谷そば Iya Soba




### Gourmet Cuisine of Tokushima

徳島風好み焼「豆天玉」



でこまわし Dekomawashi



そば米雑炊 Sobagome zosui



ひらら焼 Hirarayaki



# Tokushima Prefecture Subsidy

宿泊助成金 Subsidy for Accommodation

ファムツア一助成金 Subsidy for Familiarization Tours

誘客プロモーション助成金 Subsidy for the Promotion of Attracting Tourists

